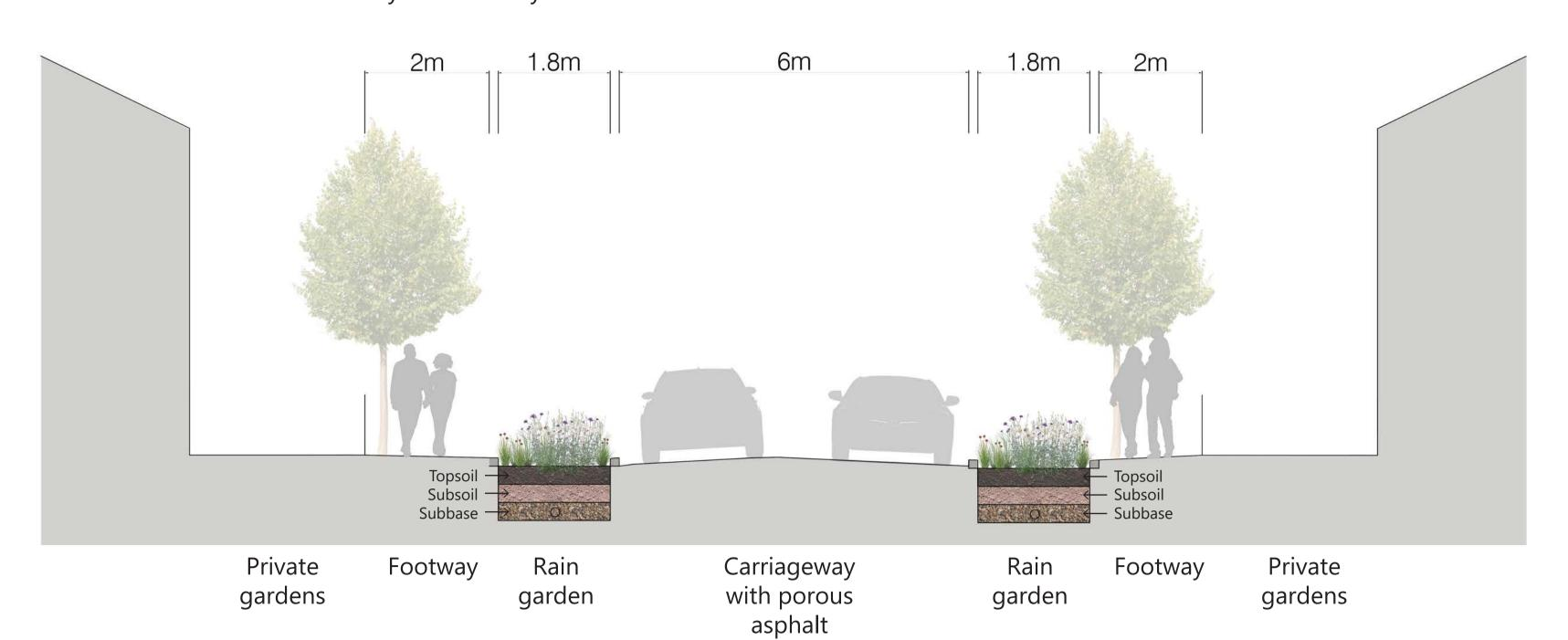
Wadley Road Flood Mitigation Project

PROJECT CENTRE Waltham Forest

TYPICAL CROSS SECTION A-A

All dimensions are indicative only and can vary



SITE LOCATION PLAN

All trees are existing and to be retained



PLANTING PALETTE



Allium - Drumstick Allium

Rudbeckia hirta - Black-eyed susan



Geranium - Meadow Crainsbill





Salvia 'Skyscraper'



Perovskia - Russian sage



Stipa teniussima- Fan grass

OVERALL LOCATION PLAN



TYPICAL IMAGES OF RAIN GARDEN SCHEMES



Typical porous asphalt and rain garden



Typical rain garden



Typical rain garden and edging

Esther Road

Flood Mitigation Project

PROJECT CENTRE **Waltham Forest**

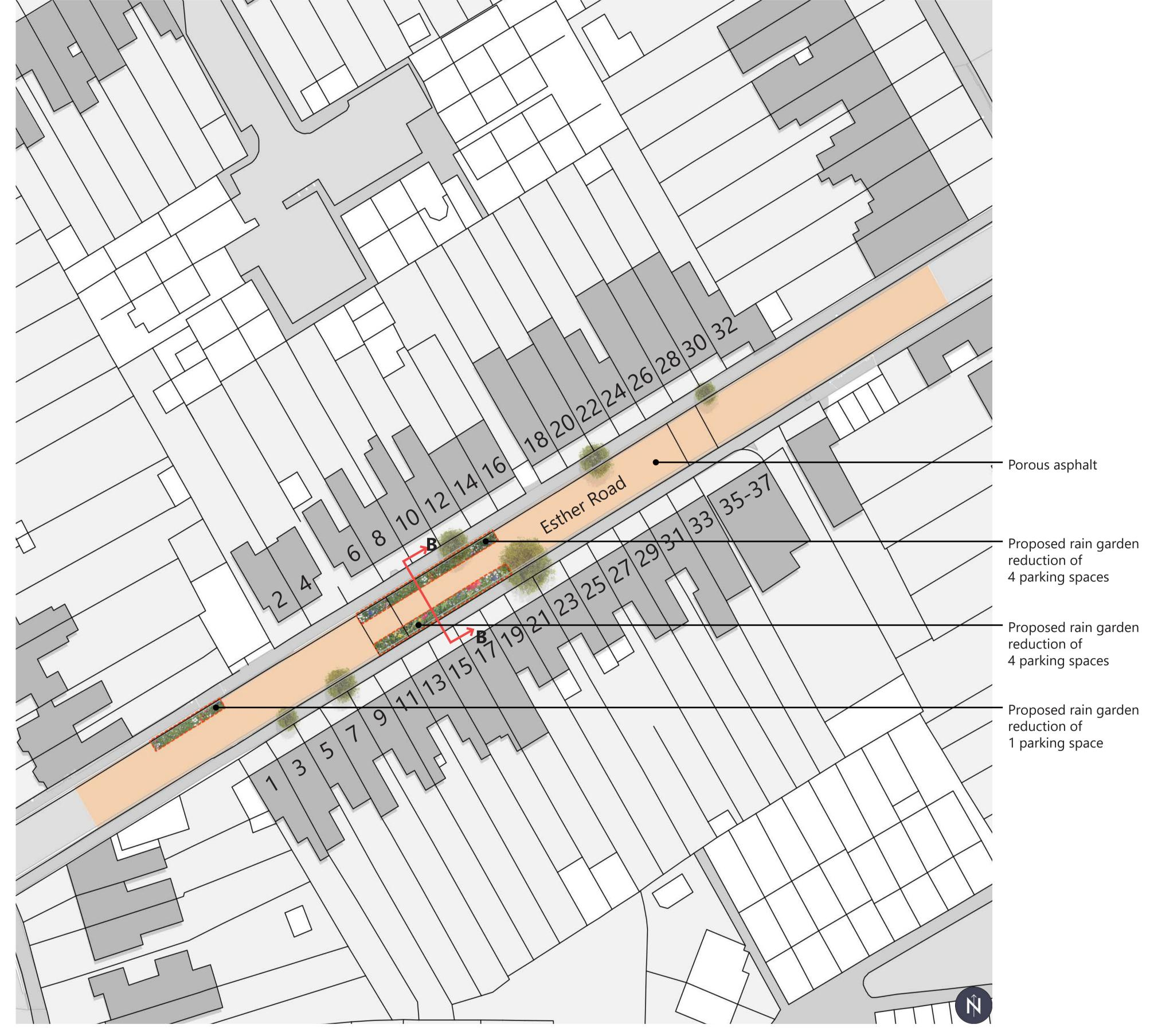
TYPICAL CROSS SECTION B-B

All dimensions are indicative only and can vary



SITE LOCATION PLAN

All trees are existing and to be retained



PLANTING PALETTE



Deschampsia cespitosa - Tufted grass


Aster amellus **- Aster**



Calamagrostis brachtricha - Reed Grass



Eupatorium cannabinum - Hemp agrimony



Centaurea nigra - Hardhead



Salvia rosmarinus- Rosemary

OVERALL LOCATION PLAN



TYPICAL IMAGES OF RAIN GARDEN SCHEMES



Community engagement planting rain garden



Typical rain garden including incidental play



Typical rain garden with SuDS

King's Passage Flood Mitigation Project



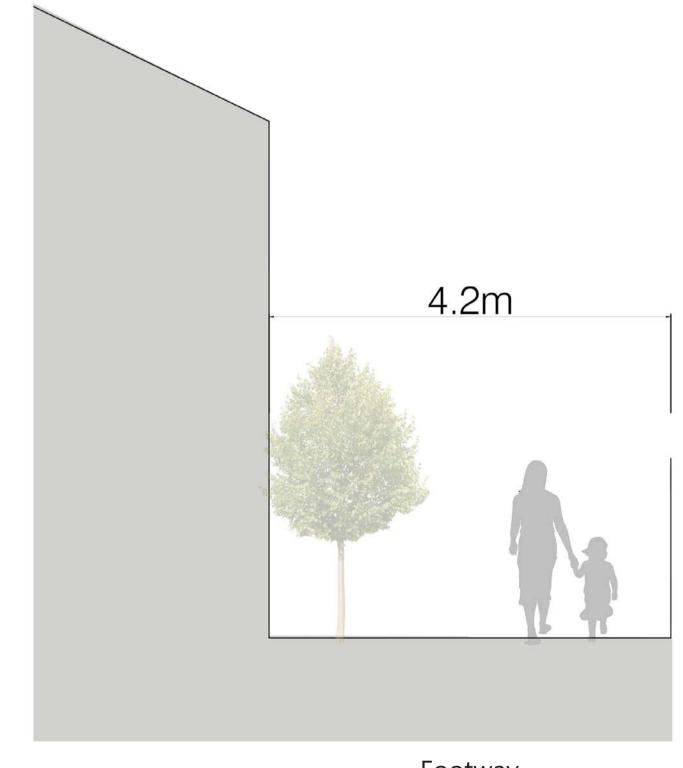


POROUS ASPHALT

Porous asphalt benefits:

- Can withstand vehicular loading even when used in heavily trafficked roads
- Existing gullies to be retained will act as overflow systems during exceedance events
- Infiltration rate higher than 5,000 litres per hour
- Enough capacity/permeability to cater with rainfall landing directly on the surface and also adjacent areas (roofs, front gardens, etc.)
- Compatible with utilities corridors and shallow services
- Controlled discharge into Thames Water network, providing storage and attenuation of discharge rates.
- Easy maintenance and high durability (>20 years)

TYPICAL CROSS SECTION C-C All dimensions are indicative only and can vary




Footway

OVERALL LOCATION PLAN



TYPICAL IMAGES OF RAIN GARDEN SCHEMES

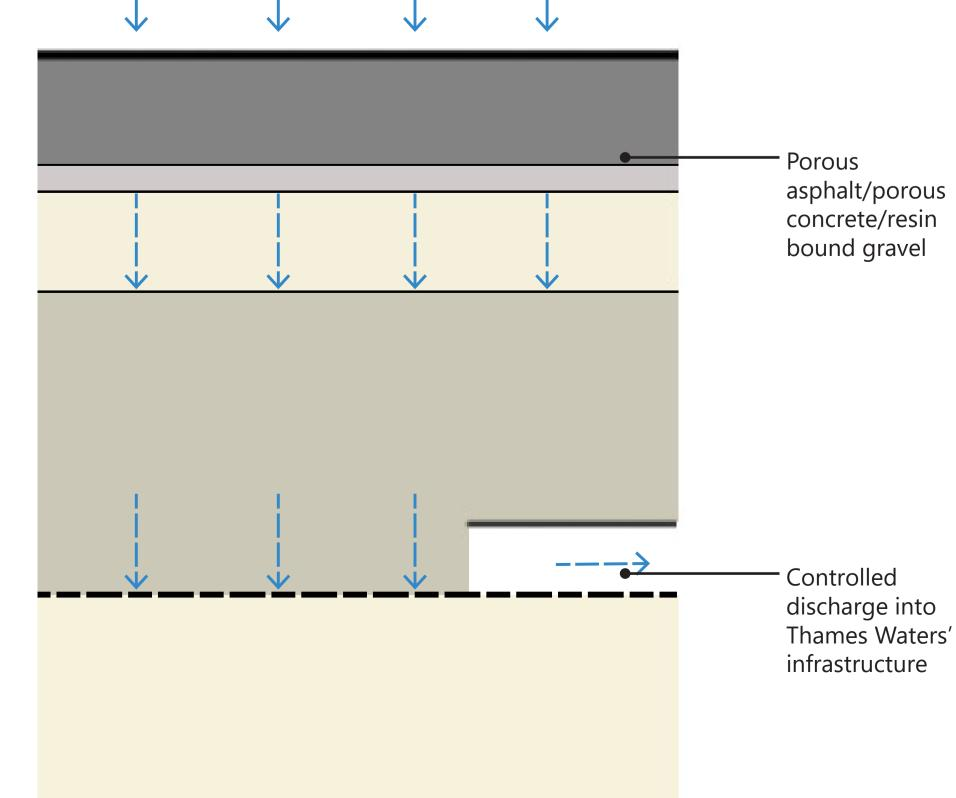


Porous asphalt with garden bed



Porous asphalt with rain gardens

POROUS ASPHALT DIAGRAM



POROUS ASPHALT DETAIL

